

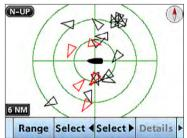
IC-M510



Class-D DSC VHF Marine Radio with WLAN Function



Integrated AIS Receiver*

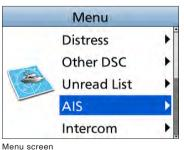


AIS plotter screen

With its integrated AIS receiver* or external NMEA sentence (third party AIS receiver, transponder), the IC-M510 can show real-time AIS vessel traffic information on the display. You can directly make an individual DSC call to selected AIS targets from the AIS screen.

* AIS receiver is not included depending on the transceiver version.

Wide Viewing Angle Color TFT LCD



nearly a 180-degree viewing angle. The wide display has high-resolution characters and function icons. The night mode screen ensures good readability in low light conditions.

The color TFT LCD provides

New Sleek Design



The IC-M510 is slim (depth: 53.6 mm; 2.1 in) and easy to install in your boat. It's all-new sleek design is suitable for either panel or trunnion mounting.

Simplified Navigation Function



guides you to a specified waypoint or AIS target. You can assign up to 100 destinations as waypoints.

The Navigation function

Navigation screen



Provides Clear, Loud Audio

The IC-M510's internal speaker enhances the received audio. The waterproof speaker provides superior sound quality with a wide frequency range for powerful, clear audio.

Interface BOX for NMEA 2000™ and Hailer



The optional CT-M500 wireless interface box provides NMEA 2000™ connectivity and Twoway Hailer/PA function. The CT-M500 and the radio can be connected through WLAN. This separate interface box option allows for flexibility in positioning the unit closer to the NMEA network connection point.

And More

- · Active Noise Canceling
- NMEA 0183/HS connectivity
- Integrated GNSS receiver (Selectable from either internal receiver or use UX-241 GNSS antenna)
- IP68 advanced waterproofing (1 m depth of water for 60 minutes)
- Automatic Foghorn function (CT-M500 required)
- Voice Scrambler with optional UT-112A
- AquaQuake[™] prevents audio degradation from a water-logged speaker
- Supplied speaker-microphone, HM-205RB can be connected to the rear panel
- External speaker connection
- Controlled with COMMANDMIC™ HM-195GB/GW
- · Supports 4-digit channels

CT-M500

SPECIFICATIONS

GENERAL		
Frequency range TX RX DSC AIS1, 2*1	156.025–157.425 MHz 156.050–163.275 MHz 156.525 MHz 161.975, 162.025 MHz	
Usable channels	USA, CAN, INT, WX channels	
Type of emission	16K0G3E (FM), 16K0G2B (DSC) 16K0GXW (AIS)*1	
Power supply requirement	13.8 V DC (11.7-15.9 V DC)	
Current drain TX 25 W output RX Max. audio	5.0 A 3.3 A	
Operating temperature range	-20°C to +60°C; -4°F to +140°F	
Antenna impedance	50 Ω	
Weight (approximate)	730 g; 1.6 lb (Not including microphone	
TRANSMITTER		
Output power (at 13.8 V DC)	25 W, 1 W	
Max. frequency deviation	±5 kHz	
Frequency tolerance	±0.5 kHz	
Spurious emissions	Less than -70 dBc (at 25 W)	
Residual modulation	More than 40 dB	
Adjacent channel power	More than 70 dB	
RECEIVER		
Sensitivity (at 12 dB SINAD) DSC (1% BER)	0.32 μV typical 0.89 μV emf typical	
Adjacent channel selectivity DSC (1% BER)	More than 75 dB More than 73 dBµ emf	
Spurious response DSC (1% BER)	More than 75 dB More than 73 dBµ emf	
Intermodulation DSC (1% BER)	More than 75 dB More than 68 dBµ emf	
Hum and noise	More than 40 dB	
Audio output power (at 10% distortion)	More than 15 W with a 4 Ω external speaker	
Wireless LAN		
Wireless LAN standard	IEEE802.11 b/g/n	
Authentication and Encryption	WEP (64/128 bit), WPA-PSK (TKIP), WPA2-PSK (AES)	
Channels	1 to 13 (2.4 GHz band)*2	
Output power	Less than 10 mW/MHz	

*1 Only for the Integrated AIS version. *2 May differ depending on the country of use. Measurements made in accordance with TIA/EIA 603. All stated specifications are subject to change without notice or obligation.

Applicable U.S. Military Specifications

Applicable 0.5. Willtary Specifications			
Standard	MIL 810 G		
	Method	Procedure	
Low Pressure	500.5	I, II	
High Temperature	501.5	I, II	
Low Temperature	502.5	I, II	
Temperature Shock	503.5	I–C	
Solar Radiation	505.5	I	
Rain	506.5	I	
Humidity	507.5	II	
Salt Fog	509.5	_	
Dust Blowing	510.5	I	
Immersion	512.5	I	
Vibration	514.6	I	
Shock	516.6	I, IV	

Also meets equivalent MIL-STD-810-C, -D, -E and -F.

Applicable IP Rating

Ingress Protection Standard

Dust & Water IP68 Dust-tight and waterproof protection

Supplied accessories:

- Speaker microphone, HM-205RB DC power cable
 - Microphone hanger
 - · Mounting bracket kit

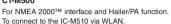
OPTIONS Some options may not be available in some countries. Please ask your dealer for details















VOICE SCRAMBLER

SPEAKER-



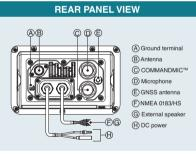


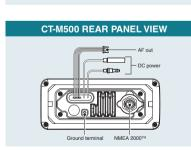


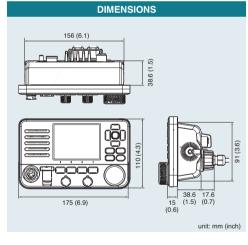




* Free download Android™/iOS™ app. Download on Google Play™/the App Store.







IC-M510 Configuration Variations

www.icomjapan.com

	AIS Receiver
IC-M510 AIS	Integrated
IC-M510	Not included

Icom, Icom Inc. and the Icom logo are registered trademarks of Icom Incorporated (Japan) in Japan, the United States, the United Kingdom, Germany, France, Spain, Russia, Australia, New Zealand and/or other countries. COMMANDMIC and AQUAQUAKE are trademarks of Icom Inc. (Japan) in the United States. NMEA 2000 is a trademark of the National Maritime Electronics Association, Inc. Android and Google Play are registered trademarks or trademarks or Google LLC. IOS is a trademark or registered trademark of Cisco in the U.S. and other countries and is used under license. App Store is a service mark of Apple Inc. All other trademarks are the properties of their respective holders.

Icom America Inc.

Icom Inc.

1-1-32, Kamiminami, Hirano-Ku, Osaka 547-0003, Japan Phone: +81 (06) 6793 5302 Fax: +81 (06) 6793 0013

Icom (Australia) Pty. Ltd. www.icom.net.au

Icom Asia Co., Ltd. www.icomasia.com

Your local distributor/dealer:

www.icomamerica.com

Icom Canada www.icomcanada.com

Icom Brazil

E-mail: sales@icombrazil.com

Icom (Europe) GmbH www.icomeurope.com

Icom Spain S.L. www.icomspain.com Icom (UK) Ltd. www.icomuk.co.uk

Icom France s.a.s. www.icom-france.com

Count on us!